





TOGETHER, LET'S BRING YOUR OUTDOOR DREAMS TO LIFE

Belgard® has long been the leading brand of pavers and landscape wall products throughout North America. With over 20,000 hours of research and development spent each year, we don't just follow the trends, we create them. Trusted by contractors, engineers and homeowners alike, we pave the way with unmatched expertise and enduringly beautiful products backed by a lifetime transferrable limited warranty.

For over 20 years, Belgard has partnered with SiteOne® Landsape Supply, North America's largest supplier of wholesale goods in the green industry. Our combined network of SiteOne Preferred Partners and Belgard Authorized Contractors provide superior craftsmanship using Belgard products. Together, we can create a stunning outdoor space that will enhance your home and the time you spend there. You've been dreaming about it. It's time to make that dream a reality.




You'll have full confidence with our IN-Stock products for anything you need to finish your project worry free.

Whether you are designing, bidding or installing, SiteOne will have what you need.



For all other products featured in the Belgard® catalog, take advantage of our Order-IN Program and have them delivered as quickly as possible.





El Cajon #1039 13288 Highway 8 Business El Cajon, CA 92021-1871 619.561.6003 Temecula #1040 42368 Rio Nedo Temecula, CA 92590-3708 951.296.3433

AVALON SLATE & ORIGINS[™] ACCENT

ABOUT

The dimensional texture of Avalon Slate offers the natural look of cut slate. This three-piece system is available to suit a variety of design needs.

APPLICATIONS

· Walkways · Patios · Driveways · Pool Decks

SPECIFICATIONS

DIMENSIONS	THICKNESS	SQ. FT./ PALLET	PALLET WEIGHT	UNITS PER PALLET
3 Piece 6 x 12, 9 x 12, 12 x 12	60mm	120	3,230	160
6 x 9	60mm	112.5	3,045	300



3PC 6 X 9



CAMBRIDGE COBBLE®

ABOUT

Both durable and adaptable, Cambridge Cobble[®] offers a more tailored, architectural look with its gently rounded corners and domed pillow top surface.

APPLICATIONS

· Walkways · Patios · Driveways · Pool Decks

SPECIFICATIONS

DIMENSIONS	THICKNESS	SQ. FT./ PALLET	PALLET WEIGHT	UNITS PER PALLET
6 x 6	60mm	120	3,230	480
6 x 9	60mm	112	3,020	300
9 x 12	60mm	120	3,086	160





6 X 6


6 X 9 9 X 12 

VICTORIAN 6 X 9 9 X 12



6 X 9 9 X 12

CATALINA GRANA®



ABOUT

Catalina $\operatorname{Grana}^{\circ}$ offers crisp, clean lines and a smooth, linear surface that creates an eye-catching contemporary look.

APPLICATIONS

· Patios , Pool Decks , Walkways · Driveways

SPECIFICATIONS

DIMENSIONS	THICKNESS	SQ. FT./ PALLET	PALLET WEIGHT	UNITS PER PALLET
3 Piece Large 6 x 12, 9 x 12, 12 x 12	60mm	120	3,230	160



AUTUMN 3PC LG















DIMENSIONS[™] SLAB



ABOUT

Dimensions[™] delivers modular design flexibility and a modern aesthetic. Dimensions[™] Slab is ideal for walkways and patios.

APPLICATIONS

· Walkways

s Patios Pool Decks

SPECIFICATIONS

DIMENSIONS	THICKNESS	SQ. FT./ PALLET	PALLET WEIGHT	UNITS PER PALLET
Dimensions™ Slab 12 x 24	60mm	120	3,230	60
Dimensions™ Slab 24 x 24	60mm	80	2,170	20

· Driveways

	E III	
3ELLA 24 X 24		

RIO 12 X 24

	A State of the
FOUNDRY	- Charles
12 X 24 24 X 24	

6.00 M.C		
	GRAPHITE	
	12 X 24	
	24 X 24	

LINEN 12 X 24 24 X 24	

2.45 10 A. 2010	Barris Barris
A REAL	·····································
	Sector & Sont Parkets
	Straff Andrew
ST LAND	BRANK REAL
· · · · · · ·	All all and a second
	Sector Sector and Sector
ALC: NOT ALC: NOT	Kind and State of The State of State
	TOSCANA
	12 X 24
_	24 X 24
	24 X 24

	T
VICTORIAN 12 X 24 24 X 24	alle

Rel	dar	d	com	h.
	gui	Q.,	0011	۰.

DUBLIN COBBLE®



ABOUT

A true classic, Dublin Cobble® has a gently distressed surface and antiqued edges which offer a timeless sophistication and features a wide array of shapes,

APPLICATIONS

· Walkwavs	· Patios	· Pool Decks	· Drivewavs
mannayo	i acioo	1 001 00010	Dirionayo

SPECIFICATIONS

DIMENSIONS	THICKNESS	SQ. FT./ PALLET	PALLET WEIGHT	UNITS PER PALLET
3 Piece 3 x 6, 6 x 6, 6 x 9	60mm	114	3,080	480



HOLLAND STONE



ABOUT

With its simple shape and utilitarian appeal,Holland Stone is a practical choice for a variety of residential and commercial installations. Its exceptional strength and durability combined with a range of captivating color blends add to Holland's popularity.

APPLICATIONS

• walkways • Pa	,	Walkways		Pa
-----------------	---	----------	--	----

· Patios · Pool Decks

SPECIFICATIONS

DIMENSIONS	THICKNESS	SQ. FT./ PALLET	PALLET WEIGHT	UNITS PER PALLET
4 x 8	60mm	120	3,230	540



· Driveways

MELVILLE[™] PLANK

ABOUT


Melville[™] Plank offers a smooth face and clean lines to create a stylish, contemporary look with classic appeal. It can be used alone or to add accents or borders to a variety of paver designs.

APPLICATIONS

	· Walkways	· Patios	, Steps	, Pool Decks
--	------------	----------	---------	--------------

SPECIFICATIONS

DIMENSIONS	THICKNESS	SQ. FT./ PALLET	PALLET WEIGHT	UNITS PER PALLET
3 Piece Large 5 x 11 ¹³ /16, 5 x 15 ³ /4, 5 x 19 ¹¹ /16	60mm	122.7	3,380	150





PAPYRUS[™] 18

ABOUT

Papyrus[™] displays an elegant textural expression reminiscent of hand-tooled stone.

APPLICATIONS

· Walkways · Patios · Pool Decks

SPECIFICATIONS

DIMENSIONS	THICKNESS	SQ. FT./ PALLET	PALLET WEIGHT	UNITS PER PALLET
3 Piece Large 9 x 18, 18 x 18, 27 x 18	60mm	112.5	3,152	50





BELAIR WALL[®] 2.0



ABOUT

Belair Wall[®] 2.0 is ideal for retaining and freestanding wall construction where aesthetics are a key consideration.

APPLICATIONS

· Walls · Steps


SPECIFICATIONS

DIMENSIONS	SQ. FT./ PALLET	PALLET WEIGHT	UNITS PER PALLET
Wall 6 x 6 x 8, 6 x 10 x 8, 6 x 16 x 8	30	2,455	60
Cap 3 x 8/7 x 13¹/₂	90	3,510	144
Cap End 3 x 8 x 13¹/₂	24 LN. FT.	912	36





HIGHLAND STONE®



ABOUT

The Highland Stone[®] freestanding wall features the original rear-lip locator for fast, accurate installation.

APPLICATIONS

· Walls · Steps

SPECIFICATIONS

DIMENSIONS	SQ. FT./ PALLET	PALLET WEIGHT	UNITS PER PALLET
FSW - 6 × 6/4 × 9, 6 × 12/10 × 9	32	3,375	96
Cap - 3 x 18/12 x 13	78.75 LN.FT	3,700	63





VICTORIAN CAP

MELVILLE[™] WALL

ABOUT

The Melville Wall[™] freestanding and retaining wall system is comprised of a double-sided wall unit, along with a matching cap. All system components feature a simplistic design with modern, smooth faces and subtle chamfers.

APPLICATIONS

• Walls • Caps

SPECIFICATIONS

DIMENSIONS	SQ. FT./ PALLET	PALLET WEIGHT	UNITS PER PALLET
Wall - 4 x 20 x 10	26.67	3,120	48
Cap - 2 x 20 x 13	12 LN. FT.	3,100	72









STEEPLE CREST[™]

ABOUT

CAP

The Steeple Crest[™] wall blocks offer the a smooth look to your retaining or freestanding wall in your hardscape environment.

APPLICATIONS


· Walls · Steps · Fire Pits

SPECIFICATIONS

· Columns · Kitchens

DIMENSIONS	SQ. FT./ PALLET	PALLET WEIGHT	UNITS PER PALLET
Unit 1 - 6 × 6/4 × 10 Unit 2 - 6 × 12/10 × 10 Unit 3 - 6 × 16/14 × 10	26	2,720	60
Cap - 3 x 12/8 x 12	60 LN. FT.	2,039	72







WESTON STONE[™] & CASTLEMANOR[®] CAP



ABOUT

The flexibility of Weston Stone™ is unmatched. Its natural stone appearance allows for a wide range of applications and design options.

APPLICATIONS

· Walls · Steps

SPECIFICATIONS

DIMENSIONS	SQ. FT./ PALLET	PALLET WEIGHT	UNITS PER PALLET
Universal - 4 x 8 x 12	33.5	2,899	100
Castlemanor Cap - 3 x 12/8 x 12	60 LN. FT.	2,039	72







VICTORIAN UNIV

ANGLIA EDGER®



ABOUT

A natural chiseled finish and tapered ends accentuate the natural texture and flexibility of the Anglia Edger[®]. The large multi-size units of the Anglia Edger create a natural-looking curb with a minimal number of joints.

APPLICATIONS

· Walkways	· Driveways
------------	-------------

· Flowerbeds

SPECIFICATIONS

DIMENSIONS	LN. FT./	PALLET	UNITS PER
	PALLET	WEIGHT	PALLET
Unit $1 - 5^{1}/_{4} \times 8 \times 8$ Unit $2 - 5^{1}/_{4} \times 8 \times 10^{1}/_{2}$ Unit $3 - 5^{1}/_{4} \times 8 \times 15^{5}/_{8}$ Unit $4 - 5^{1}/_{4} \times 8 \times 18$	69.75	2,650	60

· Patios





VICTORIAN EDG

8 | SiteOne IN-STOCK Products Collection

MELVILLE[™] CURB

ABOUT

Melville[™] Curb is the perfect complement for any paver with a smooth, contemporary finish. With its unique length and sleek design, it gives your outdoor landscaping an elegant and modern look.

APPLICATIONS

· Walkways · Patios · Driveways

SPECIFICATIONS

DIMENSIONS	LN. FT./	PALLET	UNITS PER
	PALLET	WEIGHT	PALLET
4 x 24 x 6¹/₂	96	2,480	48





MARINA[™] COPING

ABOUT


Marina[™] Coping features a smooth surface and can be used as a finishing accent for an array of outdoor living features, including pools, steps, seat walls, outdoor kitchen counters and foot ledges, and more.


APPLICATIONS


· Walkways	· Patios	, Pool Decks	, Steps
· Patios	· Columns	· Kitchens	

SPECIFICATIONS

DIMENSIONS	SQ. FT./	PALLET	UNITS PER
	PALLET	WEIGHT	PALLET
6 × 12 × 2³/8	63	1,760	126









You'll have full confidence with our IN-Stock products for anything you need to finish your project worry free.

Whether you are designing, bidding or installing, SiteOne will have what you need.



For all other products featured in the Belgard® catalog, take advantage of our Order-IN Program and have them delivered as quickly as possible.

ASK AN ASSOCIATE OR CONTACT US TO LEARN MORE

#1039 El. Cajon	#1040 Tem
13288 Highway 8 Business El Cajon, CA 92021-1871	42368 Rio Nec Temecula, CA 9
619.561.6003	951.296.3433

ecula do 92590-3708 3

www.SiteOne.com./store-finder

PLEASE NOTE: Product color may vary. We have made every effort to accurately represent the product color in our marketing materials. The final aesthetic of any project will be governed by the artistic installation of the contractor.